Raynar Enhanced

Sub Fund of: EFG Silverstone SICAV-RAIF

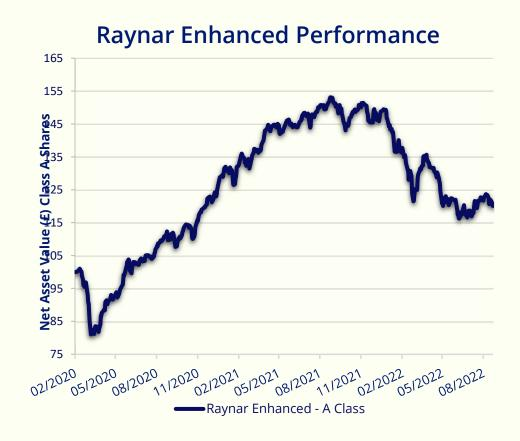
Factsheet August 2022

Fund Manager

Fund Objectives

To achieve capital growth over the medium term with a diversified and unconstrained multi-asset class approach to building a high conviction portfolio. The Fund may invest in, among others, mutual funds, investment trusts, listed equities and bonds with the aim of producing risk adjusted returns superior to those available in the broader UK equity market. The Fund aims to judiciously utilise leverage to enhance the diversification and return profile of the portfolio.

FOR PROFESSIONAL INVESTORS ONLY



Portfolio Manager Matthew Taylor

First Day of Trading 7 February 2020

Fund AUM £47.6m

Raynar AUM £78.4m

Custodian EFG Bank (Luxembourg) S.A.

AIFM KB Associates

Administrator HSBC France, Luxembourg Branch

Auditor BDO Audit S.A. Luxembourg

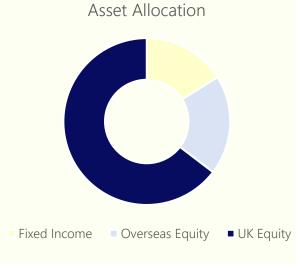
	Jan	Feb	Mar	Apr	Мау	Jun	Jul	Aug	Sep	Oct	Nov	Dec	Cal Return	Total Return
2020		-4.0%	-13.1%	11.6%	6.3%	3.5%	1.7%	6.4%	-0.1%	0.0%	9.5%	7.0%	29.7%	
2021	-1.9%	4.6%	3.7%	5.6%	0.8%	0.2%	1.3%	2.5%	-3.4%	1.4%	-2.3%	2.6%	15.8%	
2022	-7.3%	-5.5%	3.6%	-3.7%	-6.1%	-3.9%	3.5%	-1.3%					-19.5%	21.0%

Past performance is not a reliable indicator of future performance. The chart shows the net asset values of Class A Distribution shares in GBP from launch sourced from Bloomberg net of all fees and costs.

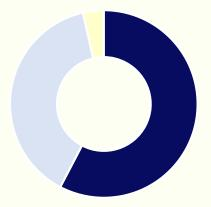
The investment strategies described above are intended only for those persons who may be categorised as professional clients. RPM Holdings Limited is an Appointed Representative (FRN 972964) of Met Facilities LLP which is authorised and regulated by the Financial Conduct Authority (FRN 587084). Met Facilities LLP is the investment manager of the Fund. EFG Fund Management SA is the Alternative Investment Fund Manager (AIFM).

Top Ten	Holding		
Raynar Flagship	25.8%		
Slater Growth Fund	21.4%		
Garraway Global Equity	17.1%		
Pershing Square Holdings	16.1%		
1.375% US Treasury 2031	4.8%		
Principal Preferred Securities	3.8%		
iShares Index Linked Gilts	3.0%		
Aurora Investment Trust	1.4%		
TwentyFour Income Fund	1.3%		
Barratt Developments	1.1%		

Risk Analysis (since launch)	A Class
Total Return	21.0%
Max Drawdown	-22.6%
Best Month	11.6%
Worst Month	-13.1%
Positive Months	61.3%
Annualised Volatility	12.3%



Currency Allocation



Other

Distribution

83.18

LU2209059935

GBP USD

Distribution

120.09

LU2076759542

Contact Details Share Classes A Class B Class 13th June 2021 **Inception Date** 7th February 2020 Head of Client Relations: **Minimum Initial Investment** £200.000 £2,000,000 Ion Garland Subscription Daily, zero fee Daily, zero fee jon@raynarpm.com Monthly, zero fee Monthly, zero fee Redemption **Redemption Notice**** 1 month 1 month T: 0207 123 606 M 0745 809 2791 0.00% **Annual Management Charge** 0.50% **Performance Fee** 20% 20% www.raynarpm.com 5% annualised 5% annualised **Hurdle Rate High Water Mark** Yes – Lifetime Yes – Lifetime

Distribution/Accumulation

ISIN

NAV

**Redemptions processed last business day each month – instruction required before 3pm UK time on last business day of the prior month

Investment Themes are categorisations chosen by the portfolio manager which, in their opinion, best describes the predominant driver of the underlying investments. Investments may be re-categorised. *Represents negative cash balance arising from the utilisation of leverage to accommodate periods where there are excess high conviction investment ideas

Information for investors in Switzerland: The Fund mentioned in this marketing material is not approved by FINMA for offering to nonqualified investors in Switzerland and the information presented is only for qualified investors as defined under art. 10 paragraph 3 and 3ter CISA in connection with art. 4 paragraphs 3 to 5 FinSA and art. 5 paragraphs 1 and 4 FinSA. The Representative in Switzerland is CACEIS (Switzerland) SA, Route de Signy 35, CH-1260 Nyon. The Paying Agent in Switzerland is CACEIS Bank, Paris, Nyon Branch / Switzerland, Route de Signy 35, CH-1260 Nyon. The prospectus, the key investor information document, the articles of association and the annual and semiannual reports of the Fund/s may be obtained, free of charge, at the representative in Switzerland. Past performance is no indication of current or future performance. The performance data do not take account of the commissions and costs incurred on the issue and redemption of units.