Raynar Enhanced

Sub Fund of: EFG Silverstone SICAV-RAIF

Factsheet January 2022

Fund Manager

Fund Objectives

To achieve capital growth over the medium term with a diversified and unconstrained multi-asset class approach to building a high conviction portfolio. The Fund may invest in, among others, mutual funds, investment trusts, listed equities and bonds with the aim of producing risk adjusted returns superior to those available in the broader UK equity market. The Fund aims to judiciously utilise leverage to enhance the diversification and return profile of the portfolio.

Portfolio Manager Matthew Taylor

First Day of Trading 7 February 2020

Fund AUM £54.7m

Raynar AUM £93.2m

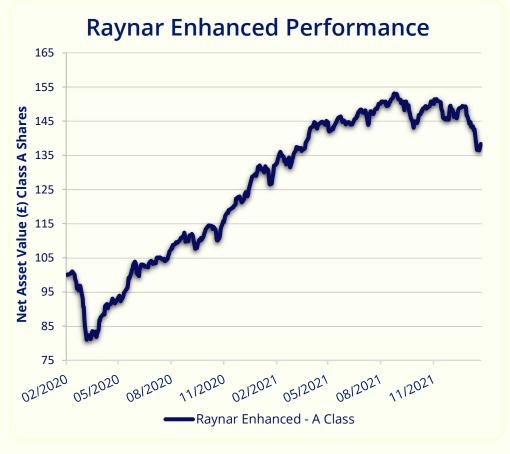
Custodian EFG Bank (Luxembourg) S.A.

AIFM KB Associates

Administrator HSBC France, Luxembourg Branch

Auditor BDO Audit S.A. Luxembourg

FOR PROFESSIONAL INVESTORS ONLY



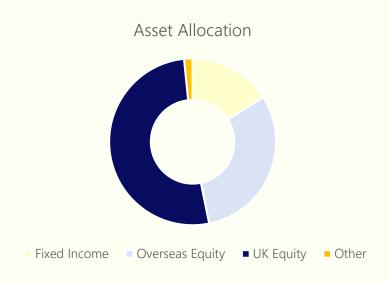
	Jan	Feb	Mar	Apr	May	Jun	Jul	Aug	Sep	Oct	Nov	Dec	Cal Return	Total Return
2020		-4.0%	-13.1%	11.6%	6.3%	3.5%	1.7%	6.4%	-0.1%	0.0%	9.5%	7.0%	29.7%	
2021	-1.9%	4.6%	3.7%	5.6%	0.8%	0.2%	1.3%	2.5%	-3.4%	1.4%	-2.3%	2.6%	15.8%	
2022	-7.3%													39.2%

Past performance is not a reliable indicator of future performance. The chart shows the net asset values of Class A Distribution shares in GBP from launch sourced from Bloomberg net of all fees and costs.

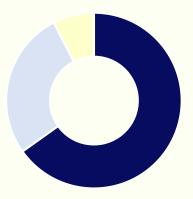
The investment strategies employed by Raynar Portfolio Management are intended only for those persons who may be categorised as professional clients. Raynar Portfolio Management is a trading name of Met Facilities LLP which is authorised and regulated by the Financial Conduct Authority (FRN: 587084). Met Facilities LLP is the investment manager of the Fund. EFG Fund Management SA is the Alternative Investment Fund Manager (AIFM).

Top Ten	Holding
Raynar Flagship	26.1%
Slater Growth Fund	21.6%
Garraway Global Equity	15.6%
Pershing Square Holdings	13.4%
Renminbi Bond Fund	3.7%
Royal London Short Duration	3.7%
Principal Preferred Securities	3.5%
TwentyFour Income Fund	3.2%
1.375% US Treasury 2031	2.8%
Atrato Onsite Energy	1.8%

Risk Analysis (since launch)	A Class		
Total Return	39.2%		
Max Drawdown	-16.6%		
Best Month	11.6%		
Worst Month	-13.1%		
Positive Months	70.8%		
Annualised Volatility	11.7%		



Currency Allocation



GBP USD Other

Contact Details	Share Classes	A Class	B Class	
	Inception Date	7th February 2020	13th June 2021	
Head of Client Relations: Jon Garland	Minimum Initial Investment	£200,000	£2,000,000	
Jon Ganana	Subscription	Daily, zero fee	Daily, zero fee	
jon@raynarpm.com	Redemption	Monthly, zero fee	Monthly, zero fee	
T: 0207 123 606	Redemption Notice**	1 month	1 month	
M 0745 809 2791	Annual Management Charge	0.50%	0.00%	
	Performance Fee	20%	20%	
www.raynarpm.com	Hurdle Rate	5% annualised	5% annualised	
	High Water Mark	Yes – Lifetime	Yes – Lifetime	
	Distribution/Accumulation	Distribution	Distribution	
	ISIN	LU2076759542	LU2209059935	
	NAV	138.33	95.65	

**Redemptions processed last business day each month – instruction required before 3pm UK time on last business day of the prior month

Investment Themes are categorisations chosen by the portfolio manager which, in their opinion, best describes the predominant driver of the underlying investments. Investments may be re-categorised. *Represents negative cash balance arising from the utilisation of leverage to accommodate periods where there are excess high conviction investment ideas

Information for investors in Switzerland: The Fund mentioned in this marketing material is not approved by FINMA for offering to nonqualified investors in Switzerland and the information presented is only for qualified investors as defined under art. 10 paragraph 3 and 3ter CISA in connection with art. 4 paragraphs 3 to 5 FinSA and art. 5 paragraphs 1 and 4 FinSA. The Representative in Switzerland is CACEIS (Switzerland) SA, Route de Signy 35, CH-1260 Nyon. The Paying Agent in Switzerland is CACEIS Bank, Paris, Nyon Branch / Switzerland, Route de Signy 35, CH-1260 Nyon. The prospectus, the key investor information document, the articles of association and the annual and semiannual reports of the Fund/s may be obtained, free of charge, at the representative in Switzerland. Past performance is no indication of current or future performance. The performance data do not take account of the commissions and costs incurred on the issue and redemption of units.